
Covenant of Mayors – Demonstration projects

From planning to action




Maksym Vereshchak CoM-DeP Support Team Telavi, 15.03.2018



Funded by the European Union under the EU4Energy Initiative Demonstration Projects Eastern Partnership



Part 1. Covenant of Mayors: aim, commitments and main figures







Covenant of Mayors initiative

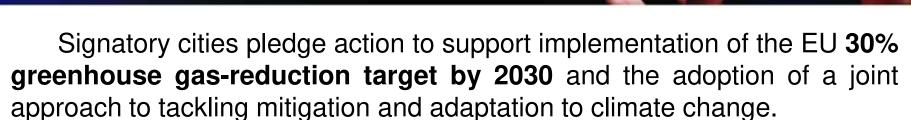








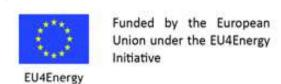
Signatories commitments



In order to translate their political commitment into practical measures and projects, Covenant signatories commit to submitting, within two years following the date of the local council decision, a **Sustainable Energy and Climate Action Plan (SECAP)** outlining the key actions they plan to undertake.

The plan will feature a **Baseline Emission Inventory** to track mitigation actions and a **Climate Risks and Vulnerability Assessment**. The adaptation strategy can either be part of the SECAP or developed and mainstreamed in a separate planning document.

This bold political commitment marks the beginning of a long-term process with cities committed to reporting every two year on the implementation progress of their plans.







Main figures





184
Supporters



208
Coordinators



53 Countries



252,629,868
Inhabitants

Countries


Inhabitants







Part 2. Objectives and tasks of Covenant of Mayors – Demonstration projects programme







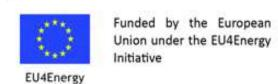
Demonstration projects



The EU Programme 'Covenant of Mayors – Demonstration Projects' (CoM-DeP) was developed to resist to the challenges facing CoM signatories in the Eastern Partnership countries in the context of absence or undue level of their own technical and financial capacity to implement Sustainable Energy Action Plans (SEAPs).

Moreover, The Support Team was established that is aimed to provide advisory assistance to projects throughout the whole period of their implementation. Γ

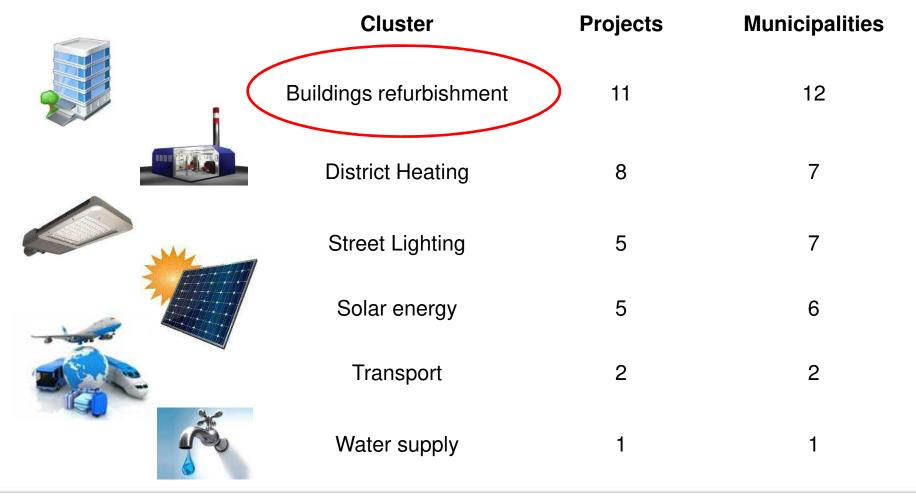
Total amount of EU contribution is **13,7 M EUR** (phase 1) и **10,6 M EUR** (phase 2), plus 20% as co-financing that has to be ensured by municipalities.







Thematic clusters (phase 1)

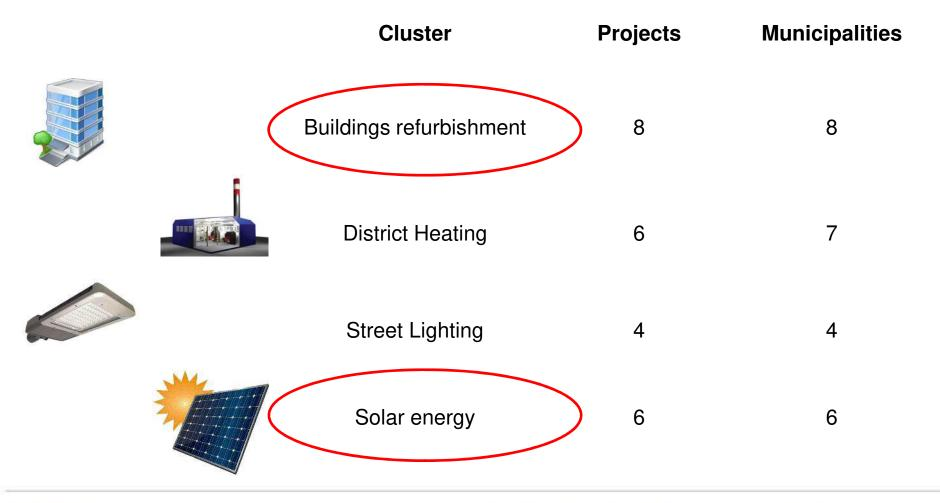








Thematic clusters (phase 2)





Funded by the European

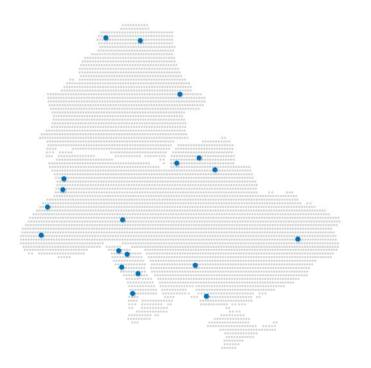
Union under the EU4Energy

Initiative






Projects geography (phase 1)



Country	Projects	Municipalities
Armenia	1	2
Belarus	3	3
Georgia	1	1
Moldova	3	5
Ukraine	11	11

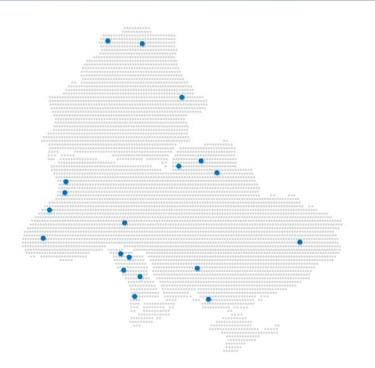




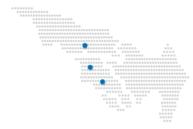




Projects geography (phase 2)



Country	Projects	Municipalities
Armenia	2	3
Belarus	2	2
Georgia	1	2
Moldova	3	3
Ukraine	6	6



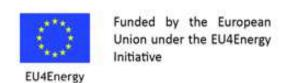






Main facts (phase 1)

- racts (priasc 1)
- ✓ 19 projects, covering 22 Covenant signatory cities
- ✓ Projects selected in November 2014, after call for Proposals for Covenant signatories in EaP countries with a SEAP and less than 200,000 inhabitants
- ✓ Bridging the gap between plan and implementation
- ✓ Total amount of grants: 13.7 million EUR
- ✓ Projects started in first half of 2015
- ✓ Project budgets between 500.000 and 1.4 mln. EUR
- ✓ Min. 20% co-financing
- ✓ Support Team to assist the projects in implementation



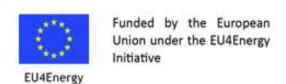




Main facts (phase 2)



- ✓ 14 projects, covering 16 Covenant signatory cities
- ✓ Projects selected in December 2017, after call for Proposals for Covenant signatories in EaP countries with a developed and accepted by JRC SEAP
- ✓ Bridging the gap between plan and implementation
- ✓ Total amount of grants: 10.6 million EUR
- ✓ Projects started in first half of 2018
- ✓ Project budgets between 680.750 1.635.362 EUR
- ✓ Min. 20% co-financing
- ✓ Support Team to assist the projects in implementation







Expected results

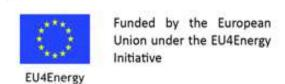
- ✓ Foreseen **energy savings**: 10%-70% (depending on project)
- ✓ Reduced energy bills for municipalities
- ✓ Reduced CO₂ emissions
- √ Improved local infrastructure
- ✓ Improved micro-climate in schools and kindergartens (meeting legal norms for temperature, improved oxygen levels)





Support Team

- Providing a package with lessons learned, best practices, templates and examples from previous implemented (demonstration) projects;
- Providing relevant data, indicators related to the previous demonstration projects
- Reviewing and providing advice about performing an energy audit (including financial implications);
- Reviewing and providing advice about performing a technical design (including bill of quantities);
- Technical advisory visits to your project
- Participating in Steering Committees by your project
- Assisting, if needed, with improving logical frameworks, work plans, indicators of performance, expenditure forecasts, monitoring and evaluation plan, communication plan;
- Reviewing and providing advice on preparing tender dossiers and launching procurements;
- Participating in sessions to assess received tenders (as observer);
- Providing advice on supervision, monitoring and follow-up of works;
- Providing advice on acceptance of works;
- Quality control visits by Support Team experts to your project;
- Facilitating dialogue and communication with your Delegation







Part 3. Interim results







Interim results







Annual budget of average municipality



- 43.036 MWh/a



1.075 households



Funded by the European Union under the EU4Energy Initiative





Interim results









+ 21.249 MWh/a

- 5.800 tons of coal









642.200 trees



Funded by the European Union under the EU4Energy Initiative





Interim results



1,5 % of 22 municipalities' commitments according to their Sustainable energy action plans







Useful links





http://com-dep.enefcities.org.ua





https://www.facebook.com/COMDEP2014/









Вопросы и ответ

Thank you for attancion!

maksym.vereshchak@eumayors.eu

